

INTRODUCTION TO GENESIS ENERGY, L.P.

Genesis Energy, L.P. operates pipelines in your area. These pipelines transport crude oil, natural gas and CO2. Our top priorities are the safety of people and the protection of the environment. Our company is committed to safe operations of its assets by maintaining high standards in safety including enhancing public safety and environmental protection through the company's Public Awareness Program.

If you have additional questions or comments on pipeline safety, the State One Call laws or general questions about Genesis Energy, L.P., please call the company's Public Awareness Specialist, Dr. John R. Jewett, PG, EG at (713) 860-2605.

SYSTEM OVERVIEW

Below you will find a list of States where Genesis Energy, L.P. currently operates assets. Please familiarize yourself with the facilities that are applicable to your county of jurisdiction. Each facility with storage capacity and the county where it is located is listed below. In addition, please also familiarize yourself with the attached LEPC map applicable to your county for an overview of the pipeline system that is attached to these facilities.

Assets in Louisiana:

Claiborne, East Baton Rouge and West Baton Rouge parishes

IN THE UNLIKELY EVENT OF AN EMERGENCY

Emergency Definition:

An emergency condition exists if any of the following or combination of the following events occurs on a pipeline:

- Fire, explosion or a natural disaster on or near a pipeline facility;
- Accidental release of hazardous vapors and/or liquids from a pipeline;
- Operational failure causing a hazardous condition.

COURSE OF ACTION:

If an emergency occurs, personnel are sent to the location as soon as possible and there are operations that may be completed remotely by our Pipeline Control Center located in Houston, TX. Our personnel are trained to recognize dangers and respond appropriately to minimize hazards of a potential emergency on the pipeline. Personnel may use Lower Explosive Limit (LEL) meters and other monitoring devices to determine the atmospheric conditions. We have included MSDS information specific to the pipelines located in your county.

In the event of an emergency, familiarizing yourself with this information may be beneficial.

EMERGENCY RESPONSE PLANS

Emergency Response Plans can be accessed by visiting http://response-planning.com/ERPP/genesis or for a paper copy or more information, please contact Dr. John R. Jewett, PG, EG at (713) 860-2605.

EMERGENCY OFFICIAL AGENCY RESPONSE RESOURCES AND CAPABILITIES

In order to fully understand your response capabilities, please fill out the Emergency Responder Capability Survey.

PIPELINE AND PIPELINE PRODUCT INFORMATION

Please familiarize yourself with the MSDS (s) applicable to your county attached to this guideline.

PIPELINE MAPS

Please see the attached LEPC maps applicable to your county. You can also access the National Pipeline Mapping System ("NPMS") website for access to all registered pipeline systems. This website can be accessed at www.npms.phmsa.dot.gov/.

EMERGENCY CONTACT: 1-800-806-5463

PRODUCTS/DOT GUIDEBOOK ID#/GUIDE#:

 Natural Gas
 1971
 115

 Crude Oil
 1267
 128

LOUISIANA PARISHES OF OPERATION:

Cameron Lafourche
Claiborne Terrebonne
East Baton Rouge West Baton Rouge

Changes may occur. Contact the operator to discuss their pipeline systems and areas of operation.

EMERGENCY RESPONSE TIPS:

- 1. Validate an emergency phone call by returning the call promptly.
- 2. Call the Pipeline Control Center at (800) 806-5463 in the event of an emergency on a Genesis Energy, L.P. pipeline. This phone number is manned 24 hours per day, 7 days per week.
- Upon determination of wind direction, remain upwind and uphill at all times.
- Never attempt to operate or close any valves attached to the pipeline system. Genesis Energy, L.P. employees are trained to operate the valves in the event of an emergency.
- 5. Do not walk or drive into a vapor cloud or puddles of liquids.
- 6. Park vehicles a safe distance upwind from the vapor cloud or fire.



82 PAL24

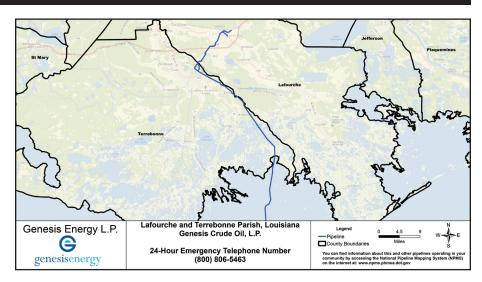
Genesis Energy L.P.

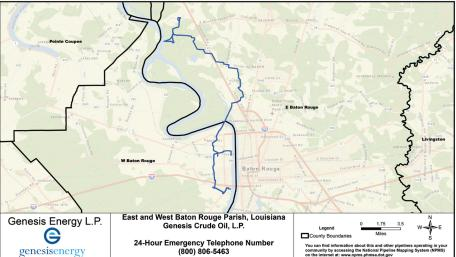
- Turn off engines. **If the engine or your vehicle stops unexpectedly, do not attempt to restart it. Ignition can result in immediate explosion, resulting in injury or death.
- The presence of a rotten egg odor may be an indicator of Hydrogen Sulfide (H2S). **If a victim is believed to be overtaken by H2S, an attempt to rescue without a monitor and air-pack could result in injury or death to a non-equipped rescuer.
- Evacuate and barricade spill area and remain at an upwind, uphill, upstream location.
- 10. Eliminate ignitions sources.

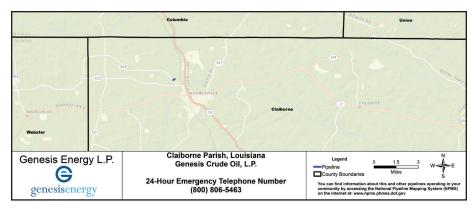
 Examples of ignition sources include:
 - · Engines
 - · Electric Motors
 - · Pilot Lights
 - · Burn Barrels
 - · Smoking Materials
- Maintain contact with the Genesis Pipeline Control Center operator until Genesis personnel arrive on scene.
- 12. If a railroad passes through the incident location, you may need to contact the railroad and request that they stop rail movement until notified that the area is safe.
- Determine if the vapor cloud is moving or expanding in size. Vapors will tend to collect in low areas.
- Do not attempt to ignite the vapor cloud.

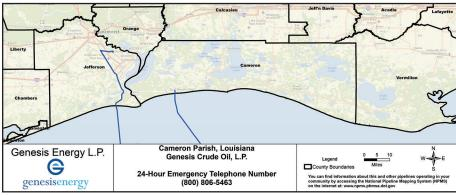
CONCLUSION

Your safety, the safety of our communities and the safety of the environment are our highest priorities. If you have any questions about the information included in this guidebook or would like a free safety presentation regarding pipeline safety, please contact Dr. John R. Jewett, PG, EG at (713) 860-2605.









83 PAL24